### Advanced Control and Tracking Platform

The RTCU CX1i flex is a compact and ruggedized telematic tracking and control platform based on the powerful X32-architecture.

The RTCU CX1i flex offers a unique and outstanding approach allowing seamless upgrade with new hardware options – even after the product has been installed in the field!

With a fully upgraded RTCU CX1i flex the functionality is approaching that of RTCU CX1i pro – merely lacking the RF transceiver and SD-CARD reader!

The RTCU CX1i flex sports a state-of-the-art 66-channels SuperGPS receiver with unprecedented performance. In addition, the device offers an on-board advanced 3D-movement sensor.



The RTCU CX1i flex product is a worthy member of a growing number of advanced telemetry/telematic products all based on the proven and powerful X32-architecture. The RTCU CX1i flex is specifically based on the powerful RTCU CX1i pro and is 100% software compatible with all other X32 based devices from Logic IO. The unique features of the RTCU CX1i flex includes a 3D-movement sensor allowing a range of new applications to be developed such as detailed driving behavior and even crash detection. There is on-board Li-Ion battery for uninterrupted operation during power-fail.

The unit is delivered pre-mounted with a 50 cm interface cable with power, I/O and 1-wire interface easily accessible. For the most flexible installation, the RTCU CX1i flex is factory delivered with an external high-performance waterproof magnet GPS antenna and a small thumb-sized waterproof GSM antenna already installed. Everything necessary to install the device is therefore included in the box, so that the total cost of device deployment are effectively reduced to a minimum. The RTCU CX1i flex is housed in a highly ruggedized IP66 waterproof encapsulation, which allows a new spectrum of applications to be realized due to the new installation possibilities.

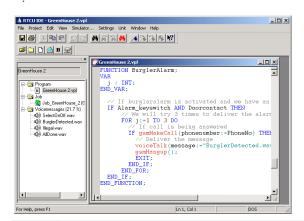
The RTCU CX1i flex offers many other sophisticated features such as: 512 Kbyte internal flash drive with a FAT32 compatible file-system for easy sharing of files locally and remotely with a PC/Server.

The RTCU CX1i flex is of course fully programmable using the user-friendly Integrated Development Environment (RTCU IDE) running under Windows. In this environment the complete application is developed, simulated and finally transferred to the unit via a standard USB port or remotely using GPRS or CSD (Datacall).

#### Some of the application areas includes:

- Fleet management system.
- Mobile datalogging applications.
- ❖ Alarm / Security systems

- Mobile tracking applications
- Asset management.
- ❖ Your applications...



The RTCU-IDE Integrated Development Environment for the RTCU is an easy-to-use program for all aspects in the development of applications for the RTCU. The RTCU-IDE contains a broad range of features, such as project control, comprehensive online help, built-in syntax highlighting editor, code generating wizard, voice recorder etc. A built-in simulator enables complete simulation of all features on the RTCU: GSM, GPRS, SMS messaging, GPS, Analog / Digital I/O etc. A remote update feature allows the application developer to download new versions of a program, firmware or voice messages to a remote RTCU via a modem connection or over GPRS. Together, all of these features enables the user to cut development time to a minimum.

Page 1/4

## Advanced Control and Tracking Platform

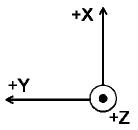
### Powerful and Flexible Platform...

### High Performance 32-bit Processor with large memory capacity

- ➤ Powerful industry leading dedicated 32-bit ARM7 Processor.
- Fast processor execution (24 Mhz) with optional performance option (48 Mhz).
- ➤ 1088 KByte RAM.
- ➤ 2304 KByte Flash for application and database.
- ➤ 512 Kbyte Dataflash for datalogging / parameters.
- ➤ 512 Kbyte internal flash drive with FAT compatible file-system for easy sharing of files with a PC.
- ➤ 8 KByte VFRAM (Virtual FRAM) for fast access memory without any write endurance limitations.

#### Extensive Range of Standard Features

- ➤ 1 Digital input / ignition (upgradeable with I/O option).
- ➤ Dedicated high-speed USB programming port providing improved communication speed.
- ➤ One user available bi-color LED-Indicators with 3 colors: Green, Red and Yellow.
- ➤ One bi-color and one yellow system LED indicating state of GSM, Power management and Battery charging etc.
- ➤ High performance +/-16g 3-axis accelerometer / movement sensor.
- > Temperature sensor.



### State of The Art Communication Technology

- ➤ Quad Band (850/900/1800/1900 Mhz) GSM based on industry leading solution.
  - ➤ SMS (Text and PDU)
  - ➤ GPRS. Multislot class 10
  - ➤ CSD (Datacall)
  - ➤ Delivered with a pre-mounted waterproof GSM 'thumb' size quad-band antenna.
- > On-board high-sensitivity GPS-receiver with extremely fast acquisition and low-power consumption.
  - Full SBAS (EGNOS / WAAS / MSAS) support for enhanced GPS precision
  - > Prepared for A-GPS.
  - > Delivered with a compact waterproof GPS antenna with 2 meter cable for easy and flexible installation.

### Advanced Power Management

- > On-board Li-Ion battery pack (800 mAh) with advanced sub-zero degrees charging circuit
- ➤ Supervision of supply voltage and supply type.
- > Several power-saving modes: Power-down, 'Wait for Event' and 5 Processor execution steps.
- ➤ Wakeup from Power-down using Ignition Input and optional timer.
- ➤ Wakeup from 'Wait for Event' using: Digital input, 3D movement sensor, Timeout or GSM- activity.
- Real time clock with battery back-up.









Page 2/4

### Advanced Control and Tracking Platform

### ...ready to meet ALL your requirements...

#### Flexible hardware options!

- ➤ Unique and state-of-the-art 'on-demand' upgrade of hardware features.
- > The following hardware options are available:
  - > I/O Option: Full I/O with: 2 digital inputs, 2 digital outputs and 1 analog input.
  - ➤ Communication option: RS232, 1-Wire interface and full Fleet-management support.
  - ➤ **Performance option:** Very fast execution (48 Mhz) and X32 enhanced memory for huge applications.
- ➤ Options can be requesed and applied to the device from within the RTCU IDE.
- > Options can be requested and applied remotely to an already installed device.

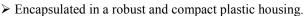
### Development Tools for Rapid Application Development

- > Programmable using the FREE RTCU IDE full-feature development environment.
- > Easy to learn VPL high-level programming language based on EIC 1131-3 industrial standard.
- ➤ More than 800+ standard functions and 1000+ pages of on-line documentation suits every application.
- ➤ Many example programs available to "kick-start" application development.
- > Full feature Microsoft Windows Simulator allowing test of complete application without use of physical unit.
- > VSMS technology seamlessly supports SMS, GPRS, CSD without application/server changes.
- > Seamless upgrade to future technologies.
- ➤ 100% backward compatible with previous generation RTCU products.

### **Industry Leading Deployment Features**

- > Full Logic IO GPRS Gateway Professional / Upgrade & Deployment server compatible.
- ➤ Upgrade of application, firmware and parameters over CSD, GPRS and USB.
- > Upgrade can occur during full unit operation minimizing down time of the application.
- ➤ Unattended and fully automatic upgrade and deployment.
- Automatic "bootstrap" of un-programmed unit on first time installation.

### Innovative Design



- > IP-66 ingress protected for outside installation.
- ➤ Power and I/O externally accessible for easy and safe installation.
- Designed and developed in Denmark, produced in the EU.



### Proven Technology from Logic IO

- ➤ All Hardware and Software developed by Logic IO.
- ➤ In the GSM/GPRS/GPS business since 1999.
- ➤ Practical experience from more than 50+ GSM networks.
- Network of Partners around the globe.
- ➤ More than 70.000 units in operation worldwide.
- Logic IO has D&B highest credit rating AAA.
- ➤ Rewarded the Gazelle Award 2007 / 2008 for strong growth.



...and beyond!

## Advanced Control and Tracking Platform

### Technical Data

	Min	Тур	Max		
Operating Voltage	8	-	36	VDC	Protected against wrong polarity.
On-board Li-Ion Battery Pack		800		mAh	Low-temperature charging possible.
Unit Active		50		mA	Typical measurements @ 12 VDC Supply.
Unit Active with GSM On		60		mA	GSM idle @ -63 dBm
Unit Active with GPS On		60		mA	
Unit Active with GSM/GPS On		75		mA	GSM idle @ -63 dBm
Unit Active while Charging		500		mA	
Unit in Power-down		0,6		mA	Restart on: Ignition and RTC
Unit in "Wait for Event"		0,6		mA	Resume on: DI, 3D accel., RTC
Unit in "Wait for Event"		7		mA	Resume on: RS232
Unit in "Wait for Event", GSM On		20		mA	Resume on: GSM
I/O:					Digital inputs are protected against transients
Digital input logic "high"	8	12	40	VDC	and low-pass filtered.
Digital input logic "low"	-5	-	3	VDC	Digital outputs are short-circuit, transient
Digital output voltage	-	-	36	VDC	and ESD protected.
Digital output current	-	-	750	mA	Digital Output current is per channel
Analog input	0	-	10	VDC	<ul> <li>Analog input resolution is 10 bits. Input are protected against transients / low-pass filtered.</li> </ul>
3D Movement Sensor:					3-axis digital accelerometer with hardware buffer
Resolution	12 bit @ +/- 16g				
GPS:					Supports SBAS (WAAS, EGNOS, MSAS)
• Channels	66 Channels SuperGPS			S	
				~	
Tracking Sensitivity	-165 dBm				
Storage temperature:	-30	-	+65	°C	External color coded wires and LED's:
Operating temperature	-25	-	+55	°C	• Power
(According to GSM 11.10					Digital I/O and analog input
specification)					• 1-Wire interface
Restricted operation					• Two Bi-color LED and one yellow status LED
(deviations from the GSM specification	-30	_	+65	°C	• SMA connector for GPS / GSM antennas
may occur)	50				Delivered GSM/GPS antennas pre-mounted.
Charging Temperature	-10	-	+45	°C	Internal interfaces:  • Mini USB programming connector.  • Standard 3 Volt SIM Card Reader
Humidity (RH non condensing)	5	-	90	%	
Weight (with antennas/cable)		0.250		Kg	
External dimensions	W 92 x H 30 x D 58 mm				Excluding mounting flanges
Ingress Protection (IP)	IP-66				Black UL94 plastic enclosure.
Approvals	EN-61000-6-3;2001 Emission EN-61000-6-2;2001 Immunity				E <sub>1</sub> 10R-036481

Technical data subject to change



For more information:

Web: www.logicio.com Email: info@logicio.com



Version UK - 2.00 Page 4/4